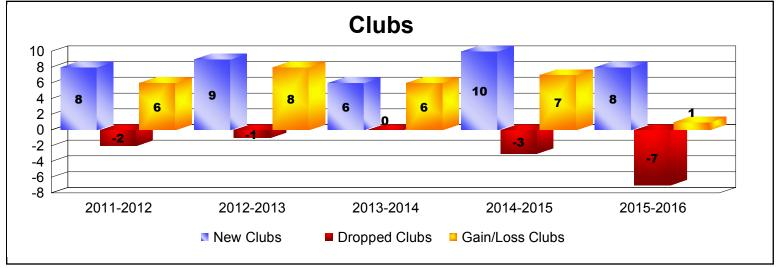
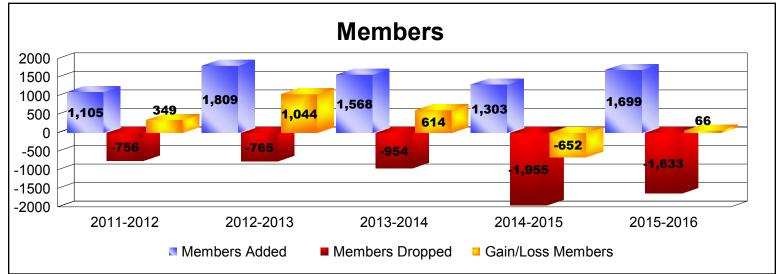
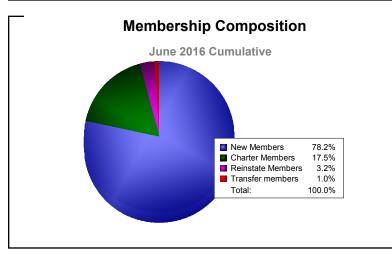
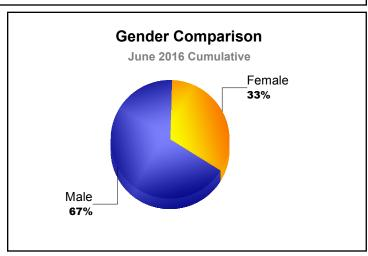
District 324A1 As of June 2016 Cumulative

Year	New Clubs	Dropped Clubs	Gain/ Loss Clubs	New Members	Charter Members	Reinstate Members	Transfer Members	Total Member Added	Total Members Dropped	Gain/ Loss Members
2011-2012	8	-2	6	822	229	34	20	1105	-756	349
2012-2013	9	-1	8	1485	251	67	6	1809	-765	1044
2013-2014	6	0	6	1362	165	18	23	1568	-954	614
2014-2015	10	-3	7	937	290	52	24	1303	-1955	-652
2015-2016	8	-7	1	1329	298	55	17	1699	-1633	66
Average	8	-3	6	1187	247	45	18	1497	-1213	284









MBR0065 Page 1 of 1 9/15/2016 10:43:35AM